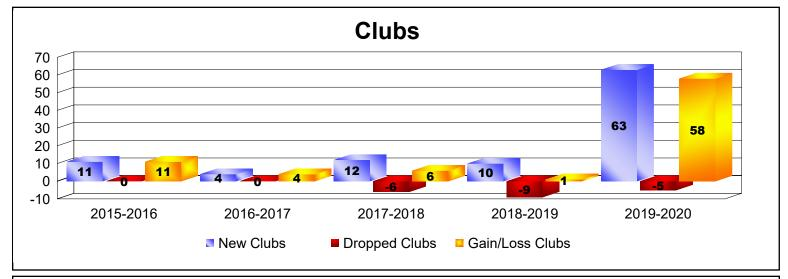
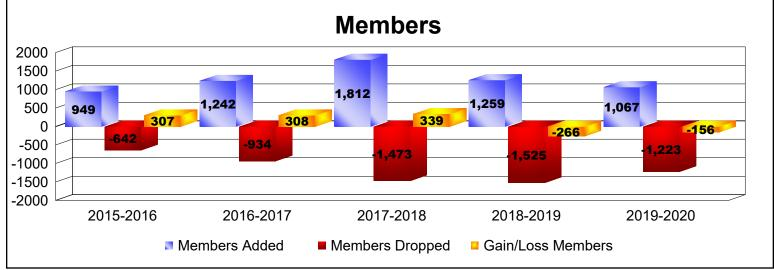
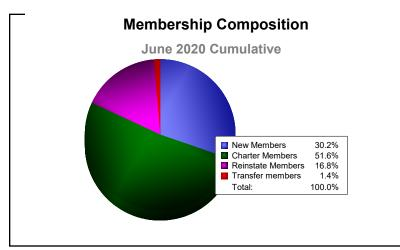
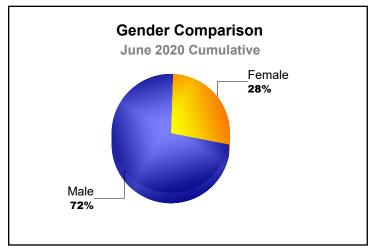
District 3233E2 As of June 2020 Cumulative

Year	New Clubs	Dropped Clubs	Gain/ Loss Clubs	New Members	Charter Members	Reinstate Members	Transfer Members	Total Member Added	Total Members Dropped	Gain/ Loss Members
2015-2016	11	0	11	609	284	53	3	949	-642	307
2016-2017	4	0	4	888	182	159	13	1242	-934	308
2017-2018	12	-6	6	1107	492	207	6	1812	-1473	339
2018-2019	10	-9	1	613	328	303	15	1259	-1525	-266
2019-2020	63	-5	58	322	551	179	15	1067	-1223	-156
Average	20	-4	16	708	367	180	10	1266	-1159	106









MBR0065 Page 1 of 1 7/7/2020 3:46:30AM